

6" CANLESS | RECESSED CAN DOWNLIGHT WITH INTEGRAL J-BOX MODEL # 538421020 | 960 | UMENS | 14.3W | 671 | PW | 5.00

# 6" CANLESS | RECESSED CAN DOWNLIGHT WITH INTEGRAL J-BOX SUPERIOR VALUE & PERFORMANCE



## **PRODUCT OVERVIEW**

ETi SSL's 6" Canless | Recessed Can Downlight with Integral J-Box is one of the most versatile and easiest ways to upgrade your existing recessed lights to energy-efficient LEDs. This innovative fixture has no need for recessed cans or a separate J-box, so its ultra slim design easily installs into low clearance or sloped ceilings. Equipped with our Color Preference® technology to choose between (5) color temperatures of light at install. The 6" Canless | Recessed Can Downlight emits 960 Lumens of light while using only 14.3 Watts of electricity.

The fixture is dimmable, down to 10% without any flickering or buzzing and is suitable for any damp locations. The 6" Canless | Recessed Can Downlight includes certifications to both ENERGY STAR® and the California Appliance Efficiency Database under JA8 that can be used to comply with California Title 24 Part 6 High Efficacy LED light source requirements. The 6" Canless | Recessed Can Downlight with Integral J-Box provides long-lasting maintenance free operation thanks to its reported 79.98% lumen maintenance at 54,000 hours and projected L70 at 85,500 hours.

Our entire team takes great pride in our dedication to providing innovative in-stock lighting solutions that typically ship in 2-3 days with the product reliability and quality that you can always depend on from ETi SSL.

### STOCK ORDERING INFORMATION (typical 2-3 day shipment lead time)<sup>1</sup>

Catalog Logic/PT#	Model #	UPC	Lumens	Wattage	LPW		CRI	Voltage	Dimming	<b>Energy Star</b> <sup>3</sup>
DLJB-6IN-880LM-9-5CP-SV-TD	538421020	849489066929	960LM	14.3	67.1	5 CCT	90 (min)	120V	Triac Dimming	Yes

Notes:

1. Stock SKUs typically ship in 24-48 hours upon receipt of an approved released order.

3. Search first 6-digits of the model # followed by '###' on the ENERGY STAR® and CEC JA8 database to view certifications (ex. 538411###).

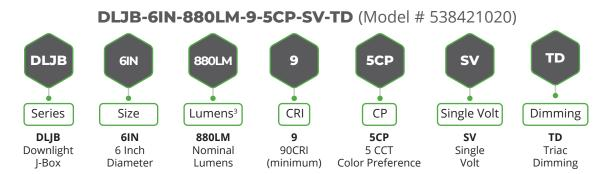
s color Selectable COLOR PREFERENCE®

<sup>2.</sup> Comes with 5 CCT Color Preference® settings: 2700K, 3000K, 3500K, 4000K, and 5000K. Factory setting at 2700K.

# **DLJB** Series

6" Canless | Recessed Can Downlight with Integral J-Box Model# 538421020 | 960 Lumens | 14.3W | 67.1 LPW | 5 CCT | ENERGY STAR® | 5-yr Warranty

# CATALOG LOGIC | PART# DECODER<sup>1,2,3</sup>



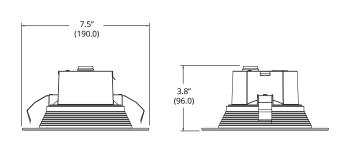
Notes:

1. This product is not configurable, only designated 'Stock' SKUs are available.

2. Decoder is to help clarify Catalog Logic|Part # configurations only (see Stock Ordering Information for available SKUs).

3. Lumen values shown are nominal (see Stock Ordering Information or Photometric Details sections for additional performance details).

#### **KEY DIMENSIONAL INFORMATION**



#### AVAILABLE STOCK ACCESSORIES (must be ordered separately)



#### **Emergency LED Driver/BBU**

(BBU field installed w/OC sensor or dimming)

Catalog Logic/PT#	Model #	Description
EMA25FY-170 (G2)	70112202 <sup>1</sup>	25W, IP rated, 90 minutes

Notes:

BBUs certified in CA Title 20 MAEDBS. (search by BBU cat logic/PT#, Ex. 'EMA25FY-170)

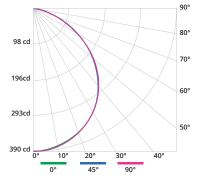
#### **PHOTOMETRIC DETAILS**

Luminaire Data: DLJB-6IN-880LM-9-5CP-SV-TD (27000K Data)

IES File Name	538421020_27K.IES
CCT & CRI	5 CCT, 90CRI minimum
Initial Delivered Lumens	960
Wattage	14.3W
Efficacy	67.1
Beam Angle	50% = 104.0° 10% = 146.0°
Spacing	0° = 1.24 90° = 1.24

Photometric values based on tests performed in compliance with LM-63 & LM-79<sup>'</sup> Test results from 2700K color temperature

#### **Indoor Candela Plot**



#### **MISCELLANEOUS PRODUCT SPECS & DETAILS**

#### Load Information

Power Factor	> 0.90
THD	< 20%
Frequency	60 Hz
Sound Rating	< 20 Dba
Low Temp Start	-25° C (-13° F)
Max Temp	40° C (104° F)
Unit Weight	1.08 lbs

#### Lumen Maintenance

Ambient	TM-21 Lumen Maintenance		
Temperature	(54,000 hours)		
25° C (77° F)	> 79.98%		
Ambient	TM-21 Theoretical L70		
Temperature	(hours)		

#### **Shipping Information**

Size	Unit Weight <sup>1</sup>	Pallet <sup>2</sup>
4" unit	1.58 lbs	378 units

1. Case pack weighs 9.48 lbs (6 units / per case pack).

2. There are 63 case packs per pallet

ETi Solid State Lighting 720 Northgate Parkway, Wheeling, IL 60090

🗰 www.ETiSSL.com 🛛 🔽 etiorders@ETISSL.com

All specifications are subject to change without notice use are nominal or typical values, measured under laboratory conditions @ 25° ( 77° 1 Actual performance can vary slightly as a result of end-user application & environment