

BCB | BOOST CENTER BASKET TROFFER

4 LUMEN BOOST® | 3 CCT COLOR PREFERENCE® 0-10V Dimming | Efficacy 140 – 151 LPW

KEY FEATURES

ETi SSL's Boost Center Basket LED Troffer series features a slim design for shallow plenums and offer three selectable CCTs and four selectable wattages—giving you flexibility and efficiency.

CCT & Light Quality

- · 3 Selectable CCTs (3500K, 4000K, 5000K)
- · 80+ CRI

Light Output & Efficacy

4 Wattage Levels: 39W/32W/29W/24W (2x4)
 29W/24W/19W/15W (2x2 and 1x4)

Dimming, Voltage, Controls

- · 1–10V dimming to 10%
- · Universal voltage (120–277V)
- · BBU & OC Sensor Options Available
- · Life projected L70 @ >54000 hours.

SPECIFICATIONS

Construction

- · Stamped steel housing— Depth as low as 1.8" (1x4) / 2.25" (2x4, 2x2)
- · Matte white finish

Optics

- · Round acrylic lens provides high light transmittance
- $\boldsymbol{\cdot}$ Frosted ribbed diffuser delivers even illumination and diminished glare

Installation

- $\boldsymbol{\cdot}$ Integrated housing guide clips to install into recessed grid
- · Additional mounting kits available as accessories:

Drywall recessed mounting kit Surface mounting kit 0-3 ft cable suspension mounting kit

 4 LUMEN BOOST® / 3 CCT COLOR PREFERENCE® for easy field-adjustable lumen / CCT selection with switch located on back panel. Factory set to highest wattage and 3500K.

Electrical

- · 100,000 hour LEDs at L70 for reduced maintenance
- · Operates at 120–277V 50/60Hz
- · Surge protection: LN:1KV, LN-G2KV
- \cdot 1–10V dimmable driver, down to 10%
- \cdot Ships at the highest wattage setting

Warranty

5-Year Standard Warranty. See terms at: ETiSSL.com/warranty/

KEY DATA		
Delivered Lumen Range	2157 – 5707	
Wattage Range	15 – 39	
Efficacy Range (LPW)	140 – 151	
Reported Life (Hours)	L70 / >54000	

DATE:	PROJECT:
TYPE:	NOTES:

CATALOG #:









Certifications & Test Data

- All luminaires are built to UL 1598 standards and have the appropriate UL labels and information on product
- · Damp location label standard
- Adheres to LM79, LM80, and TM21 industry standards for photometric, lumen maintenance and lifetime calculations
- DLC® (DesignLights Consortium) Premium for 2X4. Please refer to DLC for specific product qualifications at www.designlights.org (see page 2 for details).
- · IC Rated for direct contact with insulation
- Driver rated for FCC part 15 Class B for use in residential or commercial applications













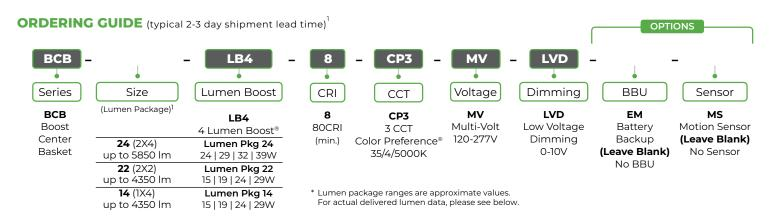












STOCK ORDERING INFORMATION (typical 2-3 day shipment lead time)

Catalog Part Number	Order Number	Description	CRI	сст	Nominal Watts	Delivered Lumens	Efficacy (at highest wattage)	DLC
					24	3483		
				3500K	29	4170	140.5	
					32	4634		
					39	5546		
					24	4210	149.2	Premium
505 04 15 4 0 05 7 1 11 4 1 1 15	6.4500703	Boost Center Basket,		,,,,,,,	29	4210		
BCB-24-LB4-8-CP3-MV-LVD	64702301	2' x 4' Troffer	80+	4000K	32	4791		Use Catalog Part Number
					39	5707		to search
					24	4121		
					29	4121		
				5000K	32	4747	141.1	
					39	5598		
	64701301				15	2162	- 140	
					19	2590		
				3500K	24	3192		
					29	4003		
					15	2220	- 150	Standard
		Boost Center Basket,	80+	4000K	19	2720		Use Catalog Part Number to search
BCB-22-LB4-8-CP3-MV-LVD		2' x 2' Troffer			24	3343		
					29	4172		
				5000K	15	2157	143	to scureri
					19	2624		
					24	3245		
					29	4052		
				3500K	15	2166	- - 141	
					19	2599		
					24	3189		
					29	4013		
					15	2222	- 151	Standard
		Boost Center Basket,		4000K	19	2721		
BCB-14-LB4-8-CP3-MV-LVD	64706201	1' x 4' Troffer	80+		24	3353		Use Catalog
					29	4182		Part Number to search
				5000K	15	2158	- 144	LO SEGICIT
					19	2621		
					24	3256		

Notes: 1. Stock SKUs typically ship in 24-48 hours upon receipt of an approved released order 2. For more delivered lumens and test data on below, or visit ETiSSL.com

Boost Center Basket Troffer 4 LUMEN BOOST® | 3 CCT COLOR PREFERENCE®

ACCESSORIES

OC/BBU SPEC ACCESSORIES

Catalog Part Number	Model Number	Description
BCB-RCOP	70224101	Boost Center Basket Sensor Remote Control Programmer
EM-8W	70117101	Boost Center Basket Emergency Battery Backup
BCB-MS	70217101	Boost Center Basket Motion Sensor

Notes: 1. Accessories are field installed. For Factory installed items, see Made-to-Order Products on page 3

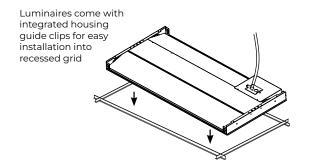
OPTIONAL MOUNTING ACCESSORIES (must be ordered separately)

Catalog Part Number	Model Number	Description
BCB-24-SMK	70328101	2x4 Boost Center Basket, Surface Mount Kit
BCB-22-SMK	70329101	2x2 Boost Center Basket, Surface Mount Kit
BCB-14-SMK	70330101	1x4 Boost Center Basket, Surface Mount Kit
BCB-24-DWK	70331101	2x4 Boost Center Basket, Drywall Kit
BCB-22-DWK	70332101	2x2 Boost Center Basket, Drywall Kit
BCB-14-DWK	70333101	1x4 Boost Center Basket, Drywall Kit
BCB-ACC	70334101	Boost Center Basket Air Craft Cable Kit

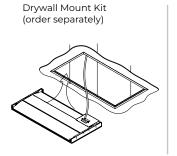
MADE-TO-ORDER PRODUCT INFO (Longer lead times apply. Contact ETi for details.)

Catalog Part Number	Model Number	Description
BCB-24-LB4-8-CP3-MV-LVD-EM	64702301-EM	Boost Center Basket, 2' x 4' Troffer with Battery Backup
BCB-22-LB4-8-CP3-MV-LVD-EM	64701301-EM	Boost Center Basket, 2' x 2' Troffer with Battery Backup
BCB-14-LB4-8-CP3-MV-LVD-EM	64706201-EM	Boost Center Basket, 1' x 4' Troffer with Battery Backup
BCB-24-LB4-8-CP3-MV-LVD-MS	64702301-I	Boost Center Basket, 2' x 4' Troffer with Internal Motion Sensor
BCB-22-LB4-8-CP3-MV-LVD-MS	64701301-I	Boost Center Basket, 2' x 2' Troffer with Internal Motion Sensor
BCB-14-LB4-8-CP3-MV-LVD-MS	64706201-I	Boost Center Basket, 1' x 4' Troffer with Internal Motion Sensor
BCB-24-LB4-8-CP3-MV-LVD-EM-MS	64702301-I-EM	Boost Center Basket, 2' x 4' Troffer with Battery Backup and Internal Motion Sensor
BCB-22-LB4-8-CP3-MV-LVD-EM-MS	64701301-I-EM	Boost Center Basket, 2' x 2' Troffer with Battery Backup and Internal Motion Sensor
BCB-14-LB4-8-CP3-MV-LVD-EM-MS	64706201-I-EM	Boost Center Basket, 1' x 4' Troffer with Battery Backup and Internal Motion Sensor

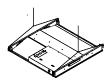
MOUNTING

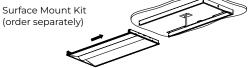


MOUNTING ACCESSORIES



Suspension Mount Air Craft Cable Kit (order separately)

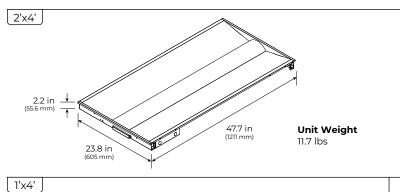


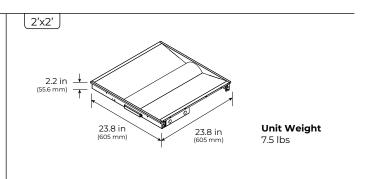


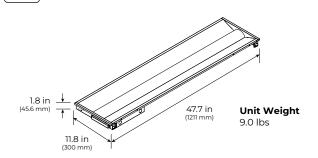


Easy access to field-selectable wattages and CCTs on back of luminaires

DIMENSIONS / DETAILS









PERFORMANCE / Data

Lumen Maintenance

Ambient Temp.	TM-21 Lumen Maintenance (54,000 hours)
25° C (77° F)	89.51%
Ambient Temp.	TM-21 Theoretical L70 (hours)
25° C (77° F)	>54,000

Load Information

Power Factor	> 0.90
THD	< 20%
Frequency	50/60 Hz
Sound Rating	< 20 Dba
Low Temp Start / Max Temp	-20° C (-4 F) / 40° C (104° F)

Boost Center Basket Troffer 4 LUMEN BOOST® | 3 CCT COLOR PREFERENCE®

PHOTOMETRIC SAMPLES

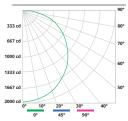
2	
×	
.4	

Luminaire Data: 2x4 at 39W 4000K

CCT & CRI	4000K, 85 CRI
Initial Delivered Lumens	5707.1
Wattage	38.25
Efficacy	149.2
Spacing	0° = 1.36 90° = 1.28

Photometric values based on tests performed in compliance with LM-63 & LM-79





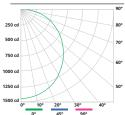


Luminaire Data: 2x2 at 29W 4000K

CCT & CRI	4000K, 85 CRI
Initial Delivered Lumens	4171.9
Wattage	27.81
Efficacy	150
Spacing	0° = 1.30 90° = 1.26

Photometric values based on tests performed in compliance with LM-63 & LM-79

Indoor Candela Plot





Luminaire Data: 1x4 at 29W 4000K

CCT & CRI	4000K, 85 CRI
Initial Delivered Lumens	4181.6
Wattage	27.71
Efficacy	151
Spacing	0° = 1.38 90° = 1.22

Photometric values based on tests performed in compliance with LM-63 & LM-79

Indoor Candela Plot

